# Antecedents of organizational identification: implications for employee performance

Syeda Wajiha Kazmi<sup>a</sup> and Syeda Tuba Javaid<sup>a,\*</sup>

Antecedents of organizational identification

111

Received 7 February 2020 Revised 11 August 2020 7 February 2021 22 September 2021 Accepted 14 November 2021

#### Abstract

**Purpose** – This study aims to investigate the impact of three determinants of organizational identification (OID) on employee performance (EP) in the context of private business institutions.

**Design/methodology/approach** – A sample of 175 permanent faculty members from four top universities in Karachi, Pakistan, was interviewed using a five-point Likert scale questionnaire. The data were inserted in SPSS 22 and SmartPLS v 3.2 for performing the analysis.

**Findings** – Results of the study showed a significant effect in perceived supervisor support on OID; OID; job satisfaction and EP; and mediating relationship. Conversely, an insignificant effect was observed in workplace incivility.

Research limitations/implications – It is highly recommended that organizations work on the areas that lead to enhancing their employees' performance. Also, human resource should create a healthy culture that promotes initiatives, open-door policies and discourages power distance. Lastly, one of the key responsibilities of management is to strengthen their OID because employees are more likely to identify with their supervisors if they invest in the organizations they work for.

**Practical implications** – This study will help strengthen the relationship between supervisors and university employees. It will guide the supervisors to acknowledge and appreciate the efforts of their subordinates and develop recreational policies and employee engagement activities. In addition, it will help develop a conducive environment and enhance the quality of education in the university and the society.

**Originality/value** – Understanding the determinants of OID on EP in the educational context is very important as it enhances the quality of EP and the overall quality of education of the institution.

**Keywords** Job satisfaction, Workplace incivility, Employee performance, Organizational identification, Supervision support

Paper type Research paper

#### Introduction

Organizations make many efforts to meet their existing necessities and enhance employees' performance to ensure productivity and conductivity at their workplace. However, organizations must also prepare for their upcoming necessities to confront impending challenges (Argote, 1999). The two main challenges of the organization are employees' performance and motivation (Appelbaum, 2000). Employees are considered the tangible business assets that encourage the everyday activities and operations of an organization.

© Syeda Wajiha Kazmi and Syeda Tuba Javaid. Published in *RAUSP Management Journal*. Published by Emerald Publishing Limited. This article is published under the Creative Commons Attribution (CC BY 4.0) licence. Anyone may reproduce, distribute, translate and create derivative works of this article (for both commercial and non-commercial purposes), subject to full attribution to the original publication and authors. The full terms of this licence maybe seen at http://creativecommons.org/licences/by/4.0/legalcode





RAUSP Manag. J. Vol. 57 No. 2, 2022 pp. 111-130 Emerald Publishing Limited 2531-0488 DOI 10.1108/RAUSP-02-2020-0017 Organizational viability and effectiveness rely upon how powerful and productive the workers are (Sparrow & Cooper, 2014). Employers' ability to appreciate workers' fulfillment of timetables and everyday obligations will significantly affect employees' efficiency and performance. As employees are sustainable organizational resources, they become key drivers for change, particularly in a quickly evolving environment.

The performance of the employees is defined as a conduct that is different from the outcome of their work (Campbell, McHenry, & Wise, 1990). The outcome does emerge from the employee's performance; however, more elements determine results. When explaining the attitudes and behaviors at the individual and organizational levels, organizational identification (OID) holds a unique value because of the involvement of various organizational identities (Piccoli et al., 2017). It roots an individual toward the achievement of goals and values in the organization; however, in return, an organizationally identified employee is likely to be interested in making decisions to benefit the entire organization rather than focusing on flourishing his self-interest (Lee, Park, & Koo, 2015). Deloitte's (2018) survey reported employee performance (EP) statistics in different industries, namely, professional services (11%), financial services (8%), consumer business (13%), technology, media and telecommunications (12%), manufacturing sector (7%), public sector (12%) and energy and resources (12%), from different regions: Europe, USA, Asia, Africa, Oceania, Middle East and Nordic Countries.

The achievement of a high-level performance through profitability and productivity has been an organizational objective of great primacy. For this reason, a highly satisfied workforce is an absolute need. For several decades, employment issues have become an integral part of human relations and a significant concern for organizations operating at the national and international levels. The problem occurs when employees are not performing as predicted by the organizational planning (Bradler, Dur, Neckermann, & Non, 2016). Estes and Wang (2008) addressed the issues that may improve or bring down the employees' performance and independently or jointly influence the performance of employees, such as customer satisfaction, loyalty, workplace incivility (WI), work environment and engagement.

On the other hand, in a recent study, Chiang and Hsieh (2012) predicted EP through support from the organization, supervisor and job satisfaction (JS). Going back to the late 1970s, Steers (1975) stated that there is no convincing argument that performance must essentially cause satisfaction, predominantly if performance goes unrewarded. More concretely, Ostroff (1992) discovered that organizations with satisfied employees were more compelling than organizations with disappointed ones.

EP is influenced by financial benefits, training plans, non-monetary benefits, supervisory support, organizational support and capability-building courses. Resultantly, EP upgrades organization benefits (Gull, Akbar, & Jan, 2012). The specialists and academic experts affirm that performance and results rely on organizations' methods to deal with their workers (Delaney, 1996). Organizational outcomes can be enhanced by adopting special measures comprising employees' job involvement, empowerment, JS, skill-based training, advancement programs and preventing harmful activities such as bullying and incivility at the workplace (Pfeffer, 1998).

OID is defined as "a feeling of psychological inclusion or belongingness to a particular firm or institution" (Ashforth, Harrison, & Corley, 2008, p. 229). It occurs when an individual uses organizational identity (same attributes, virtues and flaws) to define himself and considers the achievements and failures of the organization as their own (Dutton, Dukerich, & Harquail, 1994). A few past researchers have explored the mediating effect of OID on EP, but very little is known about this relationship for private-sector employees. OID

organizational

identification

has also been used to mediate perceived organizational performance and job performance (Carmeli, Gilat, & Waldman, 2007). Walumbwa *et al.* (2011) discovered the link between ethical leadership and employee while focusing on the mediating effect of OID. The relationship between favorable work experiences and affective organizational commitment was also mediated through OID (Stinglhamber *et al.*, 2015).

Past studies used job mobility (Wu, Liu, Kwan, & Lee, 2016), organizational commitment, JS (Sy, Tram, & O'Hara, 2006), trust and rewards (Colquitt, Scott, & LePine, 2007; Pushpakumari, 2008) as predictors of EP. However, little is known, and there is no research in which EP is measured by WI, perceived supervisor support (PSS) and JS in a single model. There is partial research on the antecedents that affect EP in organizations, specifically, with the mediating impact of OID. Therefore, a quantitative study is required to ascertain the relationship between WI, PSS, JS and OID. Moreover, it is also important to analyze the mediating effect of OID on EP.

Thus, the first objective of this study is to determine the relationship between WI, PSS, JS and OID. Another objective of the study is to ascertain the relationship of OID with EP. It is speculated that the presence of OID will strengthen the performance of employees at the workplace. This study is significant for institutions and practitioners in two ways. Firstly, using a second-order model to inspect the relationship between the three antecedents of OID. Secondly, by linking OID as a mediator between those antecedents and EP, which has been, to some extent, ignored in the existing literature. This study further improves the current body of knowledge of the circumstances when OID can efficiently boost the performance of employees at the workplace.

## Theoretical background and development of hypotheses

Workplace incivility and organizational identification

WI is defined as "a low-intensity deviant behavior with ambiguous intent to harm the target, in violation of workplace norms for mutual respect" (Andersson & Pearson, 1999, p. 457). Target employees of WI tend to restrain tasks and actions beyond their job requirements, which is also supported by the social exchange theory that employees do not get along with other co-workers or heads if they ever offend them by any means (Andersson & Pearson, 1999). Researchers who studied the relationship between WI and OID also observed major changes in employees' behavior who faced uncivil practices such as stress, depression, anxiety and sometimes, even suicide (Cortina, Magley, Williams, & Langhout, 2001). In addition, inappropriate behavior tends to happen in an uncivil workplace (Lim & Cortina, 2005). According to Fevre, Lewis, Robinson, and Jones (2012), incivility and unreasonable treatment are preferable over bullying, which may lead to a higher level of aggression (Pearson & Porath, 2009). Therefore, employees who experience uncivil practices usually get involved in revenge and disruption (Hodgins, MacCurtain, & Mannix-McNamara, 2014). Pearson and Porath (2009) reported a significant but negative relationship between WI and OID because when employees are victims, they lose their identity and dedication toward their organization. Thus, the following hypothesis has been developed:

H1. Workplace Incivility has a negative relation to organizational identification.

Perceived supervisor support and organizational identification

PSS is defined as "the degree to which a subordinate feels that they are supported and respected by their supervisor" (Eisenberger, Huntington, Hutchinson, & Sowa, 1986, p. 500). Similarly, Kottke and Sharafinski (1988) further elaborated that "it also refers to the

supervisor's willingness to help the subordinate" (p. 1076). Being a representative of an organization, the supervisor's responsibility is to direct and evaluate the performance of employees working under his supervision. According to Rhoades and Eisenberger (2002), supervisor support is strengthened when employees are aware that their assessments are often communicated to higher-level management; however, this support further leads to high commitment and JS. In addition, Johnston, Parasuraman, Futrell, and Black (2000) postulated that employees who perceive their supervisors as considerate and approachable perform much better. Researchers also found a positive link of supervisory concern in the past (DeCotiis & Summers, 1987; Zaccaro & Dobbins, 1989).

Moreover, an emotional connection exists between the employee and its organization established by the supervisor–employee relationship since the supervisor considers himself a representative of his subordinates when it comes to the organizational level. Studies (Tepper, 2000; Martinko, Harvey, Brees, & Mackey, 2013) reveal that abusive supervision can result in a negative effect on the employees, whereas leadership which empowers the employees facilitates and promotes employee creativity (Zhang & Zhou, 2014) and causes a high OID (Chan & McAllister, 2014). Van Knippenberg, Van Dick, and Tavares (2007) confirmed that supervisor support positively affects the employee's identity with its organization. Social exchange theory suggests that employees would reciprocate through a positive attitude, considering it an obligation toward the supervisor and the organization. The authors discovered a positive relation of supervisor support and OID. The behaviors may include working hard, helping co-workers achieve organizational or departmental goals and quality work (Wayne, Shore, & Liden, 1997). Hence, based on the related literature, the following hypothesis is suggested:

H2. Perceived supervisor support has a positive relation with organizational identification.

#### *Job satisfaction and organizational identification*

JS is defined as "how people feel about their jobs and the different aspects of their jobs" (Spector, 1997, p. 513) and "the extent to which employees gain enjoyment from their efforts in the workplace" (Fogarty, 1994, p. 13). Satisfaction can be positive or negative depending on the individuals or work circumstances (Weiss, 2002). Thus, it can be said that people express themselves in their job performance (Kahn, 1990), and JS can be higher with OID (Newman, Dana, & Hulin, 2010) as the employees will have a psychological bond with their organization. However, a strong relationship between JS and OID has been reported in the literature (Schrodt, 2002; Wiesenfeld et al., 2001). Van Knippenberg and Van Schie (2000) revealed that JS is connected to numerous other organizational results, and OID is one of them. These results are consistent with those studies of Pratt (1998) and Van Dick, Wagner, Stellmacher, and Christ (2004), who found that positive identification with the organization enhances inspiration, work fulfillment, and commitment. Therefore, this study expects to ascertain that employees' OID is positively affected by the JS of employees in the organization. Nevertheless, focusing on the latest times, it can generally be expressed that executives are looking for those who feel good in their workplace and like to work with individuals who have a positive perspective of the job (Bakotić, 2016). Workers who possess a high IS level tend to enjoy their job and are recognized in the organization through their tasks and excellent performance (Karanika-Murray, Duncan, Pontes, & Griffiths, 2015).

According to Adams' equity theory (Adams & Freedman, 1976), employees compare their output/input ratio to their colleagues'. If these ratios are not equal, employees having higher ratios feel humiliated due to the assumption of being overpaid. On the contrary,

employees having lower ratios face aggressiveness in their behavior due to the assumption of being underpaid. Therefore, they only feel satisfied when the ratios between the two are equal (LePine, Erez, & Johnson, 2002). The social identity theory (SIT) states that employees who feel content with their jobs often position themselves as a part of their organization and feel that its goals and achievements are their own (Ashforth & Mael, 1989). Thus, the employees create a positive bond with the organization.

Employees who sense injustice respond by endeavoring to change that unbalanced state. According to the statement of Salancik and Pfeffer (1978), "employees decide to what extent they are satisfied with their jobs by observing other employees' satisfaction levels" (p. 225). In most cases, employees think they can stay in the organization and maintain their social identity only if they are satisfied with their jobs. SIT refers to "the perception of belonging to a group within a social category" (Chen *et al.*, 2015), and it is used to investigate and understand the growth of OID. In general, therefore, it seems that:

H3. Job satisfaction has a positive relationship with organizational identification.

### Organizational identification and employee performance

Employees' performance is affected by their organization's identification as it creates a bond between them, and it could further strengthen the link between the organization's actions and individual outcomes (Karanika-Murray *et al.*, 2015). This also matches the earlier observations of Dutton *et al.* (1994) that individuals who have a strong identity with the organization are anxious about their organization's prosperity. Additionally, as noted by Dutton *et al.* (1994), "when people strongly identify with their work organization, their sense of survival is tied to the organization's survival" (p. 242). In this manner, employees who identify themselves as representatives of the organization are expected to work instinctively to benefit it (Ouchi, 1980).

The argument of the current study is consistent with those mentioned above, which found out that OID has a positive relationship with EP which derives from the SIT (Walumbwa *et al.*, 2011). Furthermore, Van Knippenberg, De Dreu, and Homan (2004) proposed that individuals with high OID tend to be more prominent supporters of their organization. Also, various studies in the past (Ouchi, 1980) indicate a strong and positive relationship between OID and EP. Consequently, employees with higher organizational identity will perform their tasks in a more acceptable way than those with lower organizational identity (Dutton *et al.*, 1994). Thus, the following hypothesis has been established:

H4. Organizational identification has a positive relationship with employee performance.

# Mediating role of organizational identification

OID is defined as the "perception of oneness with or belongingness to the organization" (Ashforth & Mael, 1989, p. 21). Many investigations have indicated that higher identification is favorable for the individual as well as the organization. From an individual point of view, it shows upgraded work performance, high motivation, prosperity and enhanced well-being. However, from an organizational perspective, higher identification leads to low absenteeism with better performance (Van Dick *et al.*, 2004). Nevertheless, Hoy, Smith, and Sweetland (2002) asserted that high identifiers are more motivated to acquire new skills and knowledge as it enables them to contribute to organizational success.

SIT is the theoretical solid basis for understanding OID, which suggests that individuals describe themselves by using groups and enhance their self-worth by using their social status in the organization (Kramer, 1993). Turner (1982) believes that once an individual is identified in a group, he tends to be committed to that group and produce high-performance standards for achieving the goals and objectives associated with the respective group. Research has revealed that WI is a significant predictor of OID (Pearson & Porath, 2009). On the other hand, it has also been reported that a positive relationship exists between JS, PSS and OID (Van Knippenberg *et al.*, 2007). Therefore, our final hypothesis is stated below: (Figure 1)

H5. Organizational Identification has a mediating relationship with (a) workplace incivility, (b) perceived supervisor support and (c) job satisfaction and employee performance.

#### Method

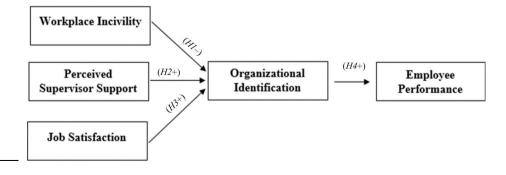
## Sample and procedures

This study research design is co-relational, also known as *survey* or *non-experimental research design* (Tharenou, Saks, & Moore, 2007). Following a probability sampling approach, we chose cluster sampling because the total population is known and groups have been categorized. As the population is 300, the research sample size has been calculated 160 using Krejcie and Morgan's (1970) technique. However, owing to the issue of normal distribution, it was extended to 200. Thus, over 200 survey questionnaires were distributed among permanent business faculty members of private universities in Karachi with a minimum of one year of experience, out of which 175 valid sample forms were received. These questionnaires were distributed manually, and the participants were informed of the purpose of the study.

# Measures

This study used a total of five variables measured on a five-point Likert type scale (1 = strongly disagree to 5 = strongly agree). All items were self-reported and responded in a non-contrived field-study setting. After a short pilot study, the five reliable and valid questionnaires were adapted into a single questionnaire to ensure that the language was self-explanatory and the questions were directly related to the study.

Workplace incivility. It refers to the different sorts of working environment abuse, for example, tormenting, inconsiderate treatment, antisocial behavior and social undermining



**Figure 1.**Conceptual framework of the study

organizational

identification

Perceived supervisor support. It refers to the supervisor's support to his employees (Kottke & Sharafinski, 1988). A total of seven items were adapted from DeConinck and Johnson (2009).

*Job satisfaction*. It refers to an element of the apparent connection concerning what one needs from one's activity and what one sees it as offering (Locke, 1969). A total of seven items were adapted from Spector (1994).

*Organizational identification.* It refers to how much a part characterizes themselves by similar traits that they recognize as a characteristic of the association (Dutton *et al.*, 1994). A total of seven items were adapted from De Roeck and Farooq (2018).

*Employee performance.* It refers to the exercises and undertakings implemented by a worker proficiently and successfully (Saleem & Amin, 2013). A total of six items were adapted from Koopmans *et al.* (2012).

Pre-testing (face and content validity of the research instrument). Face and content validity was conducted to ensure that the items under the construct were perfectly suitable, which meant they measured the construct with utmost adequacy. For this purpose, two subject experts were consulted to validate the tool and the questionnaire (Van der Stede, Young, & Chen, 2005). The final questionnaire is summarized in Table 1 below:

#### Data analysis

IBM's SPSS version 22 and SmartPLS version 3.2 were used for data analysis. First, the data were screened to check the missing and out-of-range values by using SPSS. Then, multivariate outliers were eliminated through Mahalanobis distance suggested by Pallant (2011). After the removal of 23 outliers, the usable sample includes 175 responses. Afterward, the measurement model was developed to ascertain its construct reliability, convergent and discriminant validity. Finally, a five-point scale testing research hypotheses using the partial least squares – structural equation modeling (PLS-SEM) technique was created. Table 2 shows the demographic profile of the respondents. In total, 37% were male and 63% were female. The majority (48%) were in the age group of 31–40, 31% were between 21 and 30, 13% were between 41 and 50, and 6% were above 50 years. Moreover, 12% were graduates, 33% were postgraduates, 45% were MPhil scholars and 10% possessed doctoral degrees. The majority of the respondents, i.e. 52%, had 1–5 years of experience, 30% had 6–10 years of experience and 18% had more than 10 years of experience. All the respondents were from four different private universities in Karachi, Pakistan.

Measurement model (outer model). The measurement model is used to analyze the relationship between variables and Likert scale items. Consequently, this study is explanatory with a complex model that includes mediation and multiple variables at a time. To estimate such a complex model, the researchers used PLS-SEM using SmartPLS 3 (Ringle, Wende & Becker, 2015). Firstly, the estimations of factor loadings were inspected: the outer loadings were within the range of 0.732 and 0.932 (Table 3). Secondly, composite reliability (CR) was tested to check the degree to which the items of a particular variable describe the latent variable. As a result, all variables demonstrate good construct reliability because each CR value is in excess of 0.70 (Hair, Hult, Ringle, Sarstedt, & Thiele, 2017). Furthermore, convergent validity was also established for each variable because the average variance extracted (AVE) value is greater than the minimum threshold limit of 0.50 (Henseler, Hubona, & Ray, 2016).

# 118

Table 1.
The questionnaire

Item code	Questions
WPI 1 WPI 2	Workplace incivility During the PAST YEAR, were you ever in a situation in which any of your supervisors or co-workers Paid little attention to your statements or showed little interest in your opinions. Doubted your judgment on a matter over which you had responsibility.
WPI 3 WPI 4 WPI 5	Gave you hostile looks, stares or sneers. Addressed you in unprofessional terms, either publicly or privately. Interrupted or "snoke over" you.
WPI 7 WPI 7 WPI 8	Rated you lower than you deserved on an evaluation. Yelled, shoulted or swore at you. Made insulting or disrespectful remarks about you.
WPI 9 WPI 10 WPI 11	Ignored you or failed to speak to you (e.g. gave you "the silent treatment").  Accused you of incompetence.  Targeted you with anger outhursts or "temper tantrums."
WPII2	Made jokes at your expense.  Perceined supernisor subjort
PSS 1 PSS 2 PSS 3	My supervisor provides intensive support to accomplish important priorities.  My supervisor assures us that help is available if it is needed.  My encountries extremely considers my goods and rothers.
PSS 5 PSS 5	my supervisor takes great pride in accomplishments If I did the best job possible, my supervisor would be sure to notice
PSS 6 PSS 7	My supervisor takes my best interests into account when he/she makes decision that affect me My supervisor takes care about my concerns and opinions
JS1 JS2 IS3	Job sanstaction I feel fairly well satisfied with my present job. I feel that I am happier in my work than most other people. I am disappointed that I ever took this job
JS 4 JS 5 JS 6 JS 6	Each day of work seems like it will never end.  Most of the time I have to force myself to go to work  I feel I am being paid a fair amount for the work I do
JS 7 OID 1 OID 2 OID 3	I feel satisfied with my chances for increments and promotions  Organizational identification  When someone criticizes my company, it feels like a personal insult.  I am very interested in what others think about my company.  When I talk about my company, I usually say "we" rather than "they."

Antecedents of
organizational
identification

# 119

Item code	Questions
OD 4	When someone praises my company, it feels like a personal compliment.
OID 5	My company's successes are my successes.
OID 6	I feel proud to work for this organization.
0.00.7	I feel strong ties with my organization.
	Employee performance
EP1	I adequately complete all assigned duties.
EP 2	I meet all formal performance requirements of the job.
EP 3	I engage myself in all activities that directly affect my job performance.
EP 4	I kept in mind the results that I had to achieve in my work.
EP 5	I was able to perform my work well with minimal time and effort.
EP 6	I usually come up with creative ideas at work.

RAUSP 57,2	Element	Frequency	(%)
01,2	<i>Gender</i> Male Female	65 110	37.1 62.9
120	Age 21-30 31-40 41-50 Above 50	54 87 23 11	30.9 49.7 13.1 6.3
	<i>Qualification</i> Graduate Post graduate MPhil PhD	28 58 78 18	12.0 33.1 44.6 10.3
	Experience 1–5 years 6–10 years More than 10 years	91 52 32	52.0 29.7 18.3
Table 2.	Institution 1 2 3 4	27 22 52 74	15.4 12.6 29.7 42.3
Respondents' pro:	file <b>Note</b> : No. of responses ( $n = 175$ )		

As Table 4 shows, the discriminant validity was assessed using Fornell-Larcker criterion (Fornell & Larcker, 1981) and heterotrait-monotrait (HTMT) ratio of correlations (Henseler, Ringle, & Sarstedt, 2015). According to Kumar (2015), the diagonal values of AVE square root should be greater than other values in their respective row and column. It can be seen that all values are less than the suggested value that ranges between 0.18 and 0.72, hence, reflecting good discriminant validity (Figure 2).

Another estimation for testing discriminant validity is the HTMT proposed by Henseler *et al.* (2015), which states that the threshold values for estimating HTMT criterion should be less than 0.85. Table 5 demonstrates that all values are less than the suggested value ranges between 0.18 and 0.72, hence reflecting good discriminant validity.

# Structural model (inner model) and hypotheses testing

After the outer model was clearly established as described in the previous section, the next step included inspecting estimations for the inner model considered in the study. For this purpose, the Smart PLS 2.0 software was used to test the hypothesized model. The inner model is used to analyze the relationship of one variable with the other variable. Hair, Ringle, and Sarstedt (2011) suggested using PLS-SEM for exploratory and complex models. To estimate such a complex model, the researchers used PLS-SEM with SmartPLS 3. For using SmartPLS, the first step was to examine path coefficients for testing the hypotheses proposed earlier. To generate path coefficients, PLS algorithm was used, then bootstrapping with a sample of 5,000, where the critical *t*-values of 5%

Item		Loading	CR	AVE	Antecedents of organizational
Workplace incivility	WPI2	0.801			identification
	WPI3	0.864			racitiiitatioii
	WPI4	0.845			
	WPI6	0.843	0.949	0.701	
	WPI7	0.752			
	WPI9	0.826			121
	WPI10	0.885			
	WPI11	0.875			
Perceived supervisor support	PSS1	0.850			
	PSS2	0.932			
	PSS3	0.912	0.946	0.778	
	PSS4	0.871			
	PSS7	0.840			
Job satisfaction	JS3	0.761			
	JS6	0.784	0.840	0.636	
	JS7	0.846			
Organizational identification	OID3	0.858			
	OID4	0.869			
	OID5	0.891	0.952	0.798	
	OID6	0.932			
	OID7	0.913			
Employee performance	EP1	0.732			
	EP2	0.781			
	EP3	0.762	0.892	0.625	
	EP4	0.883			
	EP5	0.786			m 11 0
					Table 3.
Note: $CR = Composite reliability$ , A	AVE = average varia	nce extracted			Convergent validity

Element	EP	JS	OID	PSS	WPI
Employee performance Job satisfaction Organization identification Perceived supervisor support Workplace incivility  Source: Authors' estimation	0.791 0.115 0.410 0.265 -0.294	0.797 0.510 0.583 -0.319	0.893 0.568 -0.419	0.882 -0.618	0.838

significance level are more than 1.96 as suggested by Hair  $et\ al.$  (2011). Table 6 demonstrates that the results support H1-H4.

# Predictive relevance of the model

The model's predictive relevance should be checked to analyze its quality (Hair, Black, Babin, & Anderson, 2010). The researchers of this study tested the model's relevancy known as  $Q^2$ , which is the proportion of the total sum of squares captured by the model. The value of  $Q^2$  should be greater than zero (Hair *et al.*, 2011). Also,  $R^2$  can be tested, which indicates how much of the dependent variable can be explained by the independent variable.

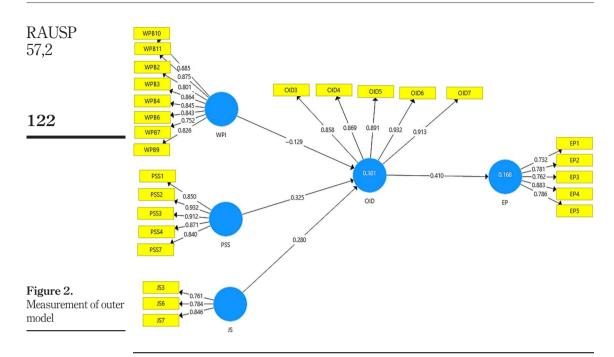


Table 5.
Discriminant validity using heterotraitmonotrait ratio (HTMT) of correlation

Element	EP	JS	OID	PSS	WPI
Employee performance					
Job satisfaction	0.187				
Organization identification	0.443	0.579			
Perceived supervisor support	0.287	0.727	0.567		
Workplace incivility	0.324	0.363	0.348	0.609	
Source: Authors' estimation					
Dour con i i de la communición					

					CI	
Hypothesis no.	Hypothesized effect	Sample mean	T-value	2.5%	97.5%	Decision
H1	$\mathrm{WPI} \to \mathrm{OID}$	-0.140	2.474	-0.243	-0.040	Supported
H2	$PSS \rightarrow OID$	0.318	2.312	0.042	0.593	Supported
Н3	$JS \rightarrow OID$	0.288	2.603	0.089	0.511	Supported
H4	$OID \rightarrow EP$	0.415	6.139	0.278	0.539	Supported

Table 6.
Inner model results

Notes: WPI = Workplace incivility, PSS = perceived supervisor support, JS = job satisfaction, OID = organizational identification, EP = employee performance

Referring to Table 7, all values meet the minimum criteria which proves the relevancy of the studied model.

*Mediation analysis*. When two variables are connected through a third variable, it is said to be a *mediating effect* (Hair *et al.*, 2013). As this study used Smart PLS to analyze the data,

the researchers used a bootstrapping method by keeping a sample of 5,000 as suggested by Hair *et al.* (2011). For this study, the mediating effect was estimated using Baron and Kenny (1986), which requires a, b, c and c' values. The value of "a" represents an independent variable's impact on the mediating variable, "b" represents the impact of a mediating variable on dependent variables, whereas "c" represents the impact of an independent variable on the dependent variable. If all values are significant, then it is said to be a *partial mediation* among the variables. However, a bootstrapping method was also applied to estimate the result of indirect effect  $c'(a \times b)$ . The decision of bootstrapping results is based on *t*-values, which should be greater than 1.96. Table 8 shows that H5a is not supported for having non-mediating effect, whereas H5b and H5c are supported as having mediating effect in this study (Figure 3).

Based on Zhao, Lynch, and Chen (2010), H5a was supported (t-values of a  $\times$  b = 1.903), showing the presence of direct-only non-mediation of WI on EP (Table 9). Similarly, H5b and H5c were also supported (t-values of a  $\times$  b = 2.371, 2.145) and displayed the presence of indirect-only mediation of PSS and JS on EP, respectively.

#### Discussion

The results of HI revealed that WI has a negative relationship with OID ( $\beta = -0.128$ , p-value = 0.013); thus, HI was confirmed. These results are consistent with Baghini, Pourkiani, and Abbasi (2014) findings, which revealed that when faculty members experience uncivil behavior at work, they start losing their identity and trust toward the organization. In addition, workplace colleagues also play an integral part in boosting performance. If faculty members continuously go through ignorance and disrespectful remarks, they gradually start losing their identity in the institution.

The findings of H2 showed that PSS is positively related to OID ( $\beta = -0.325$ , p-value = 0.021); hence, H2 is supported. According to the findings of Shanock and Eisenberger (2006), supervision is an effective tool to promote good results as far as staff performance is concerned. In this sense, faculty members feel motivated and take initiatives in institutional activates that further pave their way in getting identified within the institution. The results also revealed that the majority of the faculty members are satisfied with their supervisors as they get intensive support for accomplishing major priorities, their goals and viewpoints are valued and their supervisors constantly notice them.

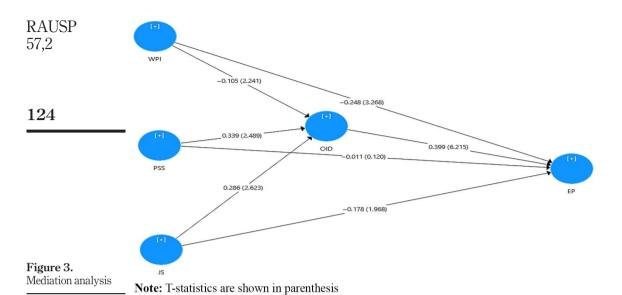
Construct	$R^2$	$\mathrm{Adj.}R^2$	$Q^2$
Organizational identification Employee performance	0.404 0.177	0.393 0.172	0.257 0.073
<b>Note:</b> Value of $Q^2 > 0$			

**Table 7.** Predictive quality indicators of the model

Hypothesis no.	Hypothesized effect	Original sample	<i>t</i> -value	<i>p</i> -value	Decision
H5a	$\begin{array}{l} WPI \rightarrow EP \\ PSS \rightarrow EP \\ JS \rightarrow EP \end{array}$	-0.042	1.903	0.057	Not supported
H5b		0.135	2.371	0.018	Supported
H5c		0.114	2.145	0.032	Supported

**Note:** p-value < 0.05 and t-values > 1.96 (95% confidence interval)

Table 8. Indirect effects



		Regression Direct effect	on estimates	Indirect effect	Reference Zhao <i>et al.</i> (2010)
Hypothesis	(a)	(b)	(c)	(c')	
$H5a \text{ WPI} \rightarrow \text{OID-EP}$ $H5b \text{ PSS} \rightarrow \text{OID-EP}$ $H5c \text{ IS} \rightarrow \text{OID-EP}$	-0.129 (0.013) 0.325 (0.021) 0.280 (0.009)	0.410 (0.000) 0.410 (0.000) 0.410 (0.000)	-0.248 (0.001) -0.011 (0.904) -0.178 (0.050)	-0.042 (0.052) 0.135 (0.017) 0.114 (0.029)	Direct-only non-mediation Indirect-only mediation Indirect-only mediation

**Table 9.** Regression estimates

Source: Authors' estimation

As to H3, the results revealed that JS has a positive relationship with OID ( $\beta = -0.280$ , p-value = 0.009); thus, H3 is confirmed. These findings are similar to previous research that ascertains that employees' OID is positively affected by the JS of employees in the organization (Schrodt, 2002). The faculty members who possess a high JS level tend to enjoy their job and be recognized within the institution through their tasks and excellent performance (Karanika-Murray et al., 2015). Nevertheless, focusing on the latest times, it can generally be expressed that executives and supervisors are looking for those who feel good at their workplace and like to work with individuals who have a positive perspective of the job (Bakotić, 2016). Moreover, if faculty members are satisfied with their job and think they are being fairly paid for their skills and competencies, they feel proud of being represented by the organization.

The findings concerning H4 showed that OID is positively related to EP ( $\beta = -0.410$ , p-value = 0.000), therefore confirming it. Employees who consider themselves as part of their organization and feel strong ties with it tend to perform better than others. Hence, it is essential for organizations to integrate their employees to get the positive performance which will eventually increase the goodwill and sustainability of the organization. These

organizational

identification

results are similar to previous research (Schneider, Hanges, Smith, & Salvaggio, 2003). Remarkably, our study is among the few that have examined the relationship between OID and EP. The results endorse the concept that employees recognized in a particular organization for their efforts are likely to exhibit higher quality performance.

Lastly, the outcomes of mediation analysis revealed direct-only non-mediation between WI and EP and indirect-only mediation of PSS and JS with EP, respectively. According to H5a, OID will mediate the relationship between WI and EP. However, the results showed an insignificant indirect effect between the two, and only a statistically significant direct effect exists between these variables. It implies that due to the nature of WI is ambiguous and unintentional motivation to harm others, it will affect the performance of permanent faculty members of private institutions in Pakistan. Notably, it contrasts with the hypothesis though OID mediated the relationship of PSS with EP, and JS with EP, this study found that it has an insignificant indirect impact on EP. These findings may be deemed one of the study's limitations: the sample was drawn from only four private universities in Karachi. It is believed that a broader sample from private or public sector universities may find a statistically significant indirect effect of OID between the relationship of WI and EP.

#### Conclusion

The purpose of this study was to determine the relationship between WI, PSS, JS and EP to ascertain whether OID predicts EP. It also aimed at confirming the mediating role of OID between independent and dependent variables. The study took place in a non-contrived environment. It demonstrated the significance of PSS on OID and revealed that EP plays an essential role in shaping the organization's vision.

This study can be further carried out by focusing on specific target respondents to get a more precise picture of the scenario. Lastly, it is suggested to explore WI due to the insignificant effect revealed in this study. The findings suggest that the manager or the immediate supervisor should recognize their employees and create a sense of identity that boosts their morale. If supervisors only criticize, then the employees will start hiding their mistakes. Therefore, it is necessary to maintain a balance between their strengths and weaknesses. Satisfied employees are more concerned about the targets they have to achieve and suggest new ideas with more positivity.

It is highly recommended that organizations work on the areas that lead to the enhancement of EP. Also, HR should create a healthy culture that promotes taking initiatives, open-door policies and discourage power distance. Supervisors should also acknowledge and appreciate the efforts of their subordinates and enforce recreational policies and employee engagement activities to prevent uncivil practices at the workplace. Finally, the organization should provide incentives to boost EP and introduce different activities to minimize WI and promote teamwork.

#### References

Adams, J. S., & Freedman, S. (1976). Equity theory revisited: comments and annotated bibliography. In *Advances in experimental social psychology*. Florida, USA: Academic Press.

Andersson, L. M., & Pearson, C. M. (1999). Tit for tat? The spiraling effect of incivility in the workplace. The Academy of Management Review, 24(3), 452–471. doi: https://doi.org/10.2307/259136.

Appelbaum, E. (2000). Manufacturing Advantage: Why High-Performance Work Systems Pay Off, London, UK: Cornell University Press.

Argote, L. (1999). Organizational Learning: Creating, Retaining, and Transferring Knowledge, Norwall, MA: Kluwer Academic Publishers.

- Ashforth, B. E., & Mael, F. (1989). Social identity theory and the organization. *Academy of Management Review*, 14(1), 20–39. doi: https://doi.org/10.5465/amr.1989.4278999.
- Ashforth, B. E., Harrison, S. H., & Corley, K. G. (2008). Identification in organizations: an examination of four fundamental questions. *Journal of Management*, 34(3), 325–374. doi: https://doi.org/10.1177/ 0149206308316059.
- Baghini, B. Z., Pourkiani, M., & Abbasi, F. B. (2014). The relationship between organizational trust and interpersonal deviant behavior of staff in Refaah bank branches in Kerman city. *Management and Technology*, 2(6), 32–39.
- Bakotić, D. (2016). Relationship between job satisfaction and organizational performance. *Economic Research-Ekonomska Istraživanja*, 29(1), 118–130. doi: https://doi.org/10.1080/1331677X.2016.1163946.
- Baron, R. M., & Kenny, D. A. (1986). The moderator–mediator variable distinction in social psychological research: conceptual, strategic, and statistical considerations. *Journal of Personality and Social Psychology*, 51(6), 1173 doi: https://doi.org/10.1037/0022-3514.51.6.1173.
- Bradler, C., Dur, R., Neckermann, S., & Non, A. (2016). Employee recognition and performance: a field experiment. *Management Science*, 62(11), 3085–3099. doi: https://doi.org/10.1287/mnsc.2015.2291.
- Campbell, J. P., McHenry, J. J., & Wise, L. L. (1990). Modeling job performance in a population of jobs. Personnel Psychology, 43(2), 313–575. doi: https://doi.org/10.1111/j.1744-6570.1990.tb01561.x.
- Carmeli, A., Gilat, G., & Waldman, D. A. (2007). The role of perceived organizational performance in organizational identification, adjustment and job performance. *Journal of Management Studies*, 44(6), 972–992. doi: https://doi.org/10.1111/j.1467-6486.2007.00691.x.
- Chan, M. E., & McAllister, D. J. (2014). Abusive supervision through the lens of employee state paranoia. Academy of Management Review, 39(1), 44–66. doi: https://doi.org/10.5465/amr.2011.0419.
- Chen, S. Y., Wu, W. C., Chang, C. S., Lin, C. T., Kung, J. Y., Weng, H. C., & Lee, S. I. (2015). Organizational justice, trust, and identification and their effects on organizational commitment in hospital nursing staff. *BMC Health Services Research*, 15(1), 1–17. doi: https://doi.org/10.1186/ s12913-015-1016-8.
- Chiang, C. F., & Hsieh, T. S. (2012). The impacts of perceived organizational support and psychological empowerment on job performance: the mediating effects of organizational citizenship behavior. *International Journal of Hospitality Management*, 31(1), 180–190. doi: https://doi.org/10.1016/j. ijhm.2011.04.011.
- Colquitt, J. A., Scott, B. A., & LePine, J. A. (2007). Trust, trustworthiness, and trust propensity: a metaanalytic test of their unique relationships with risk-taking and job performance. *Journal of Applied Psychology*, 92(4), 909–927. doi: https://doi.org/10.1037/0021-9010.92.4.909.
- Cortina, L. M., Magley, V. J., Williams, J. H., & Langhout, R. D. (2001). Incivility in the workplace: incidence and impact. *Journal of Occupational Health Psychology*, 6(1), 64–80. doi: https://doi.org/ 10.1037/1076-8998.6.1.64.
- DeCotiis, T. A., & Summers, T. P. (1987). A path analysis of a model of the antecedents and consequences of organizational commitment. *Human Relations*, 40(7), 445–470. doi: https://doi.org/10.1177/001872678704000704.
- DeConinck, J. B., & Johnson, J. T. (2009). The effects of perceived supervisor support, perceived organizational support, and organizational justice on turnover among salespeople. *Journal of Personal Selling & Sales Management*, 29(4), 333–350. doi: https://doi.org/10.2753/PSS0885-3134290403.
- Delaney, T. J. (1996). The impact of human resource management practices on perceptions of organizational performance. *The Academy of Management Journal*, 39(4), 949–969.
- De Roeck, K., & Farooq, O. (2018). Corporate social responsibility and ethical leadership: Investigating their interactive effect on employees' socially responsible behaviors. *Journal of Business Ethics*, 151(4), 923–939. doi: https://doi.org/10.1007/s10551-017-3656-6.

- Antecedents of organizational identification
- Eisenberger, R., Huntington, R., Hutchinson, S., & Sowa, D. (1986). Perceived organizational support. Journal of Applied Psychology, 71(3), 500–507. doi: https://doi.org/10.1037/0021-9010.71.3.500.
- Estes, B., & Wang, J. (2008). Integrative literature review: workplace incivility: impacts on individual and organizational performance. Human Resource Development Review, 7(2), 218–240.
- Fevre, R., Lewis, D., Robinson, A., & Jones, T. (2012). Trouble at Work, London: Bloomsbury Academic.
- Fogarty, T. J. (1994). Public accounting experience: the influence of demographic and organizational attributes. Managerial Auditing Journal, 9(7), 12–20.
- Fornell, C., & Larcker, D. F. (1981). Structural equation models with unobservable variables and measurement error: algebra and statistics. *Journal of Marketing Research*, 18(3), 382–388. doi: https://doi.org/10.1177/002224378101800313.
- Gull, A., Akbar, S., & Jan, Z. (2012). Role of capacity development, employee empowerment and promotion on employee retention in the banking sector of Pakistan. *International Journal of Academic Research in Business and Social Sciences*, 2(9), 284–300.
- Hair, J. F., Black, W. C., Babin, B. J., & Anderson, R. E. (2010). Multivariate Data Analysis: A Global Perspective, 7th ed., London: Pearson Education.
- Hair, J. F., Hult, G. T. M., Ringle, C. M., Sarstedt, M., & Thiele, K. O. (2017). Mirror, mirror on the wall: a comparative evaluation of composite-based structural equation modeling methods. *Journal of the Academy of Marketing Science*, 45(5), 616–632. doi: https://doi.org/10.1007/ s11747-017-0517-x.
- Hair, J. F., Ringle, C. M., & Sarstedt, M. (2011). PLS-SEM: indeed, a silver bullet. *Journal of Marketing Theory and Practice*, 19(2), 139–152. doi: https://doi.org/10.2753/MTP1069-6679190202.
- Hair, J. F., Ringle, C. M., & Sarstedt, M. (2013). Partial least squares structural equation modeling: rigorous applications, better results and higher acceptance. *Long Range Planning*, 46(1-2), 1–12. doi: https://doi.org/10.1016/j.lrp.2013.01.001.
- Henseler, J., Hubona, G., & Ray, P. A. (2016). Using PLS path modeling in new technology research: updated guidelines. *Industrial Management & Data Systems*, 116(1), 2–20. doi: https://doi.org/10.1108/IMDS-09-2015-0382.
- Henseler, J., Ringle, C. M., & Sarstedt, M. (2015). A new criterion for assessing discriminant validity in variance-based structural equation modeling. *Journal of the Academy of Marketing Science*, 43(1), 115–135. doi: https://doi.org/10.1007/s11747-014-0403-8.
- Hodgins, M., MacCurtain, S., & Mannix-McNamara, P. (2014). Workplace bullying and incivility: a systematic review of interventions. *International Journal of Workplace Health Management*, 7(1), 54–72. doi: https://doi.org/10.1108/IJWHM-08-2013-0030.
- Hoy, W. K., Smith, P. A., & Sweetland, S. R. (2002). The development of the organizational climate index for high schools: its measure and relationship to faculty trust. *The High School Journal*, 86(2), 38–49. doi: https://doi.org/10.1353/hsj.2002.0023.
- Johnston, M. W., Parasuraman, A., Futrell, C. M., & Black, B. C. (2000). A longitudinal assessment of the impact of selected organizational influences on salespeople's organizational commitment during early employment. *Journal of Marketing Research*, 27(3), 333–344. doi: https://doi.org/10.1177/ 002224379002700307.
- Kahn, W. A. (1990). Psychological conditions of personal engagement and disengagement at work. Academy of Management Journal, 33(4), 692–724.
- Karanika-Murray, M., Duncan, N., Pontes, H. M., & Griffiths, M. D. (2015). Organizational identification, work engagement, and job satisfaction. *Journal of Managerial Psychology*, 30(8), 1019–1033. doi: https://doi.org/10.1108/JMP-11-2013-0359.

- Koopmans, L., Bernaards, C., Hildebrandt, V., Van Buuren, S., Van der Beek, A. J., & de Vet, H. C. (2012). Development of an individual work performance questionnaire. *International Journal of Productivity and Performance Management*, 62(1), 6–28. doi: https://doi.org/10.1108/17410401311285273.
- Kottke, J. L., & Sharafinski, C. E. (1988). Measuring perceived supervisory and organizational support. Educational and Psychological Measurement, 48(4), 1075–1079. doi: https://doi.org/10.1177/ 0013164488484024.
- Kramer, R. M. (1993), Cooperation and Organizational Identification, Englewood Cliffs, NJ: Prentice-Hall.
- Krejcie, R. V., & Morgan, D. W. (1970). Determining sample size for research activities. Educational and Psychological Measurement, 30(3), 607–610. doi: https://doi.org/10.1177/001316447003000308.
- Kumar, P. (2015). Antecedents and consequences of female consumers' attitude and lifestyle in facial care market (Doctoral dissertation) Universiti Utara Malaysia.
- Lee, E.-S., Park, T.-Y., & Koo, B. (2015). Identifying organizational identification as a basis for attitudes and behaviors: a meta-analytic review. *Psychological Bulletin*, 141(5), 1049 doi: https://doi.org/ 10.1037/bul0000012.
- LePine, J. A., Erez, A., & Johnson, D. E. (2002). The nature and dimensionality of organizational citizenship behavior: a critical review and meta-analysis. *Journal of Applied Psychology*, 87(1), 52–65. doi: https://doi.org/10.1037/0021-9010.87.1.52.
- Lim, S., & Cortina, L. M. (2005). Interpersonal mistreatment in the workplace: the interface and impact of general incivility and sexual harassment. *Journal of Applied Psychology*, 90(3), 483–496. doi: https://doi.org/10.1037/0021-9010.90.3.483.
- Locke, E. A. (1969). What is job satisfaction? Organizational Behavior and Human Performance, 4(4), 309–336. doi: https://doi.org/10.1016/0030-5073(69)90013-0.
- Martinko, M. J., Harvey, P., Brees, J. R., & Mackey, J. (2013). A review of abusive supervision research. *Journal of Organizational Behavior*, 34(S1), S120–S137. doi: https://doi.org/10.1002/job.1888.
- Newman, D. A., Dana, L. J., & Hulin, C. L. (2010). Job attitudes and employee engagement: considering the attitude 'A-factor'. The Handbook of Employee Engagement: Perspectives, Issues, Research, and Practice, 43–61.
- Ostroff, C. (1992). The relationship between satisfaction, attitudes, and performance: an organizational level analysis. *Journal of Applied Psychology*, 77(6), 963–974. doi: https://doi.org/10.1037/0021-9010.77.6.963.
- Ouchi, W. G. (1980). Markets, bureaucracies, and clans. Administrative Science Quarterly, 25(1), 129–141. doi: https://doi.org/10.2307/2392231.
- Pallant, J. (2011). SPSS survival manual: a step by step guide to data analysis using SPSS. *Crow's nest*, New South Wales: Allen & Unwin.
- Pearson, C., & Porath, C. (2009). The Cost of Bad Behavior: How Incivility Is Damaging Your Business and What to Do About It, United Kingdom: Penguin.
- Piccoli, B., Callea, A., Urbini, F., Chirumbolo, A., Ingusci, E., & De Witte, H. (2017). Job insecurity and performance: the mediating role of organizational identification. *Personnel Review*, 46(8), 1508–1522. doi: https://doi.org/10.1108/PR-05-2016-0120.
- Pushpakumari, M. D. (2008). The impact of job satisfaction on job performance: an empirical analysis. *City Forum*, 9(1), 89–105.
- Pfeffer, J. (1998). Seven practices of successful organizations. *California Management Review*, 40(2), 96–124. doi: https://doi.org/10.2307/41165935.
- Rhoades, L., & Eisenberger, R. (2002). Perceived organizational support: a review of the literature. Journal of Applied Psychology, 87(4), 698–714. doi: https://doi.org/10.1037/0021-9010.87.4.698.
- Ringle, C. M., Wende, S., & Becker, J. M. (2015). SmartPLS 3. SmartPLS gmbH, Boenningstedt. *Journal of Service Science and Management*, 10(3).

organizational

identification

- Salancik, G. R., & Pfeffer, J. (1978). A social information processing approach to job attitudes and task design. Administrative Science Quarterly, 23(2), 224–253. doi: https://doi.org/10.2307/2392563.
- Saleem, S., & Amin, S. (2013). The impact of organizational support for career development and supervisory support on employee performance: an empirical study from Pakistani academic sector. European Journal of Business and Management, 5(5), 194–207.
- Schneider, B., Hanges, P. J., Smith, D. B., & Salvaggio, A. N. (2003). Which comes first: employee attitudes or organizational financial and market performance? The Journal of Applied Psychology, 88(5), 836–851. doi: https://doi.org/10.1037/0021-9010.88.5.836.
- Schrodt, P. (2002). The relationship between organizational identification and organizational culture: employee perception of culture and identification in a retail sales organization. Communication Studies, 53(2), 189–202. doi: https://doi.org/10.1080/10510970209388584.
- Shanock, L. R., & Eisenberger, R. (2006). When supervisors feel supported: relationships with subordinates' perceived supervisor support, perceived organizational support, and performance. Journal of Applied Psychology, 91(3), 689-695. doi: https://doi.org/10.1037/ 0021-9010.91.3.689.
- Sparrow, P., & Cooper, C. (2014). Organizational effectiveness, people and performance: new challenges, new research agendas. Journal of Organizational Effectiveness: People and Performance, 1(1), 2-13. doi: https://doi.org/10.1108/JOEPP-01-2014-0004.
- Spector, P.E. (1994). Using self-report questionnaires in OB research: a comment on the use of a controversial method. Journal of Organizational Behavior, 385–392.
- Spector, P. E. (1997). Job Satisfaction: Application, Assessment, Causes, and Consequences, USA: Sage Publications.
- Van der Stede, W. A., Young, S. M., & Chen, C. X. (2005). Assessing the quality of evidence in empirical management accounting research: the case of survey studies. Accounting, Organizations and Society, 30(7-8), 655–684. doi: https://doi.org/10.1016/j.aos.2005.01.003.
- Steers, R. M. (1975). Effects of need for achievement on the job performance-job attitude relationship. Journal of Applied Psychology, 60(6), 678–682. doi: https://doi.org/10.1037/0021-9010.60.6.678.
- Stinglhamber, F., Marique, G., Caesens, G., Desmette, D., Hansez, I., Hanin, D., & Bertrand, F. (2015). Employees' organizational identification and affective organizational commitment; an integrative approach. PloS One, 10(4), doi: https://doi.org/10.1371/journal.pone.0123955.
- Sy, T., Tram, S., & O'Hara, L. A. (2006). Relation of employee and manager emotional intelligence to job satisfaction and performance. Journal of Vocational Behavior, 68(3), 461–473. doi: https://doi.org/ 10.1016/j.jvb.2005.10.003.
- Tepper, B. J. (2000). Consequences of abusive supervision. Academy of Management Journal, 43(2), 178–190.
- Tharenou, P., Saks, A. M., & Moore, C. (2007), A review and critique of research on training and organizational-level outcomes. Human Resource Management Review, 17(3), 251-273. doi: https://doi.org/10.1016/j.hrmr.2007.07.004.
- Torkelson, E., Holm, K., Bäckström, M., & Schad, E. (2016). Factors contributing to the perpetration of workplace incivility: the importance of organizational aspects and experiencing incivility from others. Work & Stress, 30(2), 115–131. doi: https://doi.org/10.1080/02678373.2016.1175524.
- Turner, J. C. (1982). Towards a Cognitive Redefinition of the Social Group, Cambridge: Cambridge University Press.
- Van Dick, R., Wagner, U., Stellmacher, J., & Christ, O. (2004). The utility of a broader conceptualization organizational identification: which aspect really matters? Journal of Occupational and Organizational Psychology, 77(2), 171–191. doi: https://doi.org/10.1348/096317904774202135.
- Van Knippenberg, D., & Van Schie, E. C. M. (2000). Foci and correlates of organizational identification. Journal of Occupational and Organizational Psychology, 73(2), 137–147. doi: https://doi.org/ 10.1348/096317900166949.

- Van Knippenberg, D., De Dreu, C. K., & Homan, A. C. (2004). Work group diversity and group performance: an integrative model and research agenda. *Journal of Applied Psychology*, 89(6), 1008–1022. doi: https://doi.org/10.1037/0021-9010.89.6.1008.
- Van Knippenberg, D., Van Dick, R., & Tavares, S. (2007). Social identity and social exchange: identification, support, and withdrawal from the job. *Journal of Applied Social Psychology*, 37(3), 457–477. doi: https://doi.org/10.1111/j.1559-1816.2007.00168.x.
- Walumbwa, F. O., Mayer, D. M., Wang, P., Wang, H., Workman, K., & Christensen, A. L. (2011). Linking ethical leadership to employee performance: the roles of leader-member exchange, self-efficacy, and organizational identification. *Organizational Behavior and Human Decision Processes*, 115(2), 204–213. doi: https://doi.org/10.1016/j.obhdp.2010.11.002.
- Wayne, S. J., Shore, L. M., & Liden, R. C. (1997). Perceived organizational support and leader-member exchange: a social exchange perspective. *Academy of Management Journal*, 40(1), 82–111.
- Weiss, H. (2002). Deconstructing job satisfaction: separating evaluations, beliefs and affective experiences. Human Resource Management Review, 12(2), 173–194. doi: https://doi.org/10.1016/ S1053-4822(02)00045-1.
- Wiesenfeld, B. M., Raghuram, S., & Garud, R. (2001). Organizational identification among virtual workers: the role of need for affiliation and perceived work-based social support. *Journal of Management*, 27(2), 213–229.
- Wu, C. H., Liu, J., Kwan, H. K., & Lee, C. (2016). Why and when workplace ostracism inhibits organizational citizenship behaviors: an organizational identification perspective. *Journal of Applied Psychology*, 101(3), 1–54. doi: https://doi.org/10.1037/apl0000063.
- Zaccaro, S. J., & Dobbins, G. H. (1989). Contrasting group and organizational commitment: evidence for differences among multilevel attachments. *Journal of Organizational Behavior*, 10(3), 267–273. doi: https://doi.org/10.1002/job.4030100306.
- Zhang, X. M., & Zhou, J. (2014). Empowering leadership, uncertainty avoidance, trust, and employee creativity: interaction effects and a mediating mechanism. *Organizational Behavior and Human Decision Processes*, 124(2), 150–164. doi: https://doi.org/10.1016/j.obhdp.2014.02.002.
- Zhao, X., Lynch, J. G., Jr., & Chen, Q. (2010). Reconsidering Baron and Kenny: myths and truths about mediation analysis. *Journal of Consumer Research*, 37(2), 197–206. doi: https://doi.org/10.1086/ 651257.

Author contributions: Syeda Wajiha Kazmi: conceptualization (lead), formal analysis (lead), methodology (lead), project administration (equal), writing – review and editing (supporting); Syeda Tuba Javaid: corresponding author, project administration (equal), resources (equal), writing – original draft (lead), writing – review and editing (lead).

# \*Corresponding author

Syeda Tuba Javaid can be contacted at: tuba@iuk.edu.pk

Associate Editor: Renata Schirrmeister