

e-ISSN 1809-6891

Section: Animal science Research article

# Chemical and physical variability of traditional varieties of corn (Zea mays L.) grown in the Juruá Valley, Acre, Brazil

Variabilidade nutricional e física de variedades tradicionais de milho (Zea mays L.) cultivados no vale do Juruá, Acre, Brasil

Dheme Rebouças de Araújo<sup>1</sup>, Fábio Augusto Gomes<sup>2</sup>, José Genivaldo do Vale Moreira<sup>3</sup>, Eduardo Pacca Luna Mattar<sup>2</sup>, Edson Alves de Araújo<sup>3</sup>, Josimar Batista Ferreira<sup>2</sup>, Clemeson Silva de Souza<sup>2</sup>, Luan de Oliveira Nascimento<sup>3\*</sup>

<sup>1</sup>Instituto de Defesa Agropecuária e Florestal do Acre (IDAF), Rio Branco, Acre, Brazil <sup>2</sup>Universidade Federal do Acre (UFAC), Rio Branco, Acre, Brazil <sup>3</sup>Universidade Federal do Acre (UFAC), Cruzeiro do Sul, Acre, Brazil \*Corresponding author: <u>luan17czs@yahoo.com.br</u>

## Abstract

The traditional varieties of maize grown by family farmers are a source of genetic variability and are essential for food security. Thus, the present study aims to evaluate, based on physical and chemical components, the behavior of the genetic variability of traditional maize cultivated on non-flooded and floodplain areas, in the Juruá region, state of Acre. The characteristics consisted of the determination of dry matter, mineral material, crude protein, ether extract, gross energy, neutral detergent fiber, starch and in vitro digestibility of dry matter, vitreousness and grain density. Data were analyzed using descriptive statistics, associated with multivariate analysis of principal components (PCA), with the aid of the R software. By means of the PCA, the varieties grown on non-flooded and floodplain areas formed 3 distinct groups, in which the vitreosity in the grains ranged from 73.7% to 79.46%, so that the reddish grain varieties had a greater presence of endosperm vitreous and higher density, with a strong and positive correlation between these variables. The yellow and orange-yellow grain varieties showed greater adherence to energy, starch and greater digestibility. Therefore, the traditional varieties cultivated on non-flooded and floodplain areas, present variations in relation to the physical and chemical analyses. Keywords: nutritional value; genetic resources; on-farm conservation.

#### Resumo

As variedades tradicionais de milho cultivados pelos agricultores familiares constituem-se em fonte de variabilidade genética e são fundamentais para segurança alimentar. Assim, o presente trabalho tem como objetivo, avaliar, com base em componentes físicos e químicos, o comportamento da variabilidade genética de milho tradicional cultivadas em terra firme e praia, na regional Vale do Juruá, estado do Acre. As características constaram da determinação de matéria seca, material mineral, proteína bruta, extrato etéreo, energia bruta, fibra em detergente neutro, amido e digestibilidade in vitro da matéria seca, vitreosidade e densidade dos grãos. Os dados foram analisados mediante estatística descritiva, associado à análise multivariada de componentes principais (PCA), com auxílio do software R. Por meio da PCA, as variedades cultivadas em terra firme e praia formaram 3 grupos distintos, na qual a vitreosidade nos grãos variou de 73,7% a 79,46%, de modo que, as variedades de grãos avermelhadas apresentaram maior presença de endosperma vítreo e maior densidade, havendo uma correlação forte e positiva entre essas variáveis. Já as variedades de grãos amarelas e amarelas-oranges apresentaram maior aderência a energia, amido e maior digestibilidade. Portanto, as variedades tradicionais cultivadas em terra firme e praia, apresentam variações em relação as análises físicas e químicas.

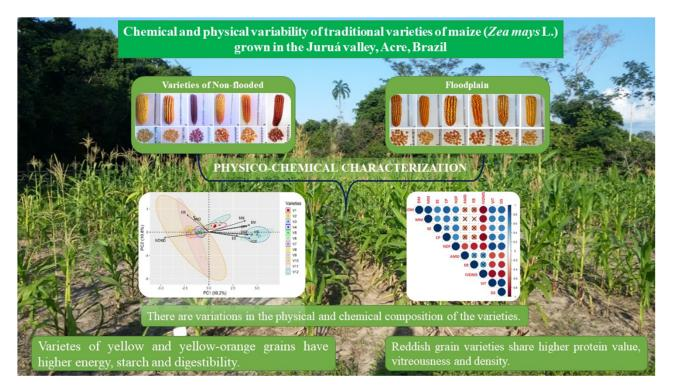
Palavras-chave: valor nutricional; recursos genéticos; conservação on farm.

Received: October 25, 2022. Accepted: March 13, 2023. Published: May 16, 2023



This is an Open Access article distributed under the terms of the Creative Commons Attribution License, which permits unrestricted use, distribution, and reproduction in any medium, provided the original work is properly cited

https://revistas.ufg.br/vet/index



Graphical abstract - Chemical and physical variability of traditional varieties of corn (Zea mays L.) grown in the Juruá Valley, Acre, Brazil

# **1. Introduction**

The world demand for maize has grown in recent years, driven by advances in the economy of Asian countries and the use of this cereal for ethanol production in the United States<sup>(1)</sup>. The growing demand, both internal and external, reinforces the great potential of the sector that, together with soybeans, is considered a basic input for poultry and pig farming, two extremely competitive markets internationally and revenue generators for Brazil <sup>(2)</sup>.

The importance of maize in Brazil is wide, because its production occurs both in small typically family farms, whose purpose is subsistence, as well as in large tracts of land, in which the use of production technologies and skilled labor predominates <sup>(3)</sup>. In economically developed regions, crops are intended for the cultivation of hybrid and transgenic maize, while in regions where there is a predominance of family farming, the cultivated maize consists of local traditional varieties <sup>(4)</sup>.

Traditional maize presents itself as a viable alternative of production for small farmers, because it needs low levels of investment in inputs to achieve satisfactory productivity <sup>(5)</sup>. In addition, these plant materials are a precious source of favorable alleles, useful to enrich the genetic basis of existing breeding programs <sup>(6)</sup>. However, the selection made by both farmers and

environmental factors provided the existence of a great genetic variability for these varieties <sup>(7)</sup>.

In the case of family farming, maize is of great importance for subsistence, because it has high energy value and is consumed directly as food, in the form of cooked maize or its derivatives such as pamonha, canjica, couscous and cakes <sup>(8)</sup>. Although maize grains are considered an indispensable food for the survival of these farmers, the amounts of some nutrients, present in unbalanced quantities or at levels inadequate for consumers who depend on maize as the main source of food <sup>(9)</sup>.

It is therefore essential that studies in order to know the nutritional value and the characteristics of the grains of traditional varieties are developed, in order to make them available to current and future research programs aimed at obtaining plants with high quality protein source In maize grain, the protein and energy content is concentrated mostly in the endosperm, distributed in the farinaceous and vitreous regions, in which vitreousness refers to the amount of vitreous endosperm on the total endosperm <sup>(10)</sup>.

Thus, the present work has as main objective to evaluate, based on physical and chemical components, the behavior of genetic variability of traditional varieties of maize grown on non-flooded and floodplain areas, in the regional Vale do Juruá, state of Acre.

# 2. Material and methods

The study was conducted in the western extremity of the state of Acre, regional Juruá Valley, which is formed by the municipalities of Cruzeiro do Sul, Mâncio Lima, Rodrigues Alves, Porto Walter and Marechal Thaumaturgo <sup>(11)</sup>. The region is composed of soils developed from sediments related to the Juruá river basin, with coarser texture (sandy), which gives them good drainage conditions, despite contributing to their dystrophism <sup>(12)</sup>. The predominant climate of this regional is the subtype Af, in which the annual rainfall varies between 2,000 mm and 2,500 mm, with the most rainfall areas of Acre, the average maximum temperature is 27.7 oC and the minimum is 22,2 °C <sup>(13)</sup>.

The study was conducted with 12 traditional varieties of maize (V1, V2, V3, V4, V5, V6, V7, V8, V9, V10, V11 and V12), harvested after drying in the field and from planting already installed in the region in non-flooded and floodplain areas (Table 1). Each variety was collected in different properties, where the producers themselves are the holders of the seeds that were passed from generation to generation. The varieties collected were classified based on grain color in yellowish, yellowish/orange and reddish according to the criteria of Mattar et al.<sup>(14)</sup> and Teixeira et al.<sup>(15)</sup>.

For the characterization of the centesimal composition (chemical analysis), the samples were dried in an oven at 105 C for 24 hours and crushed in a Willey mill, in sieves with 1 mm screen. Then were analyzed to determine the composition in dry matter (DM, %), mineral matter (MM, %), crude protein (CP, %), ether extract (EE, %), crude energy (EB, kcal/ kg), according to procedures described by Silva and Queiroz <sup>(16)</sup>. Starch (AMD, %) was obtained by the sum of the carbohydrates amylose and amylopectin present in the product, and its measurement is expressed in grams of starch per 100 grams of product.

*In vitro* dry matter digestibility (IVDMD, %) was determined according to the two-step method proposed by Tilley and Terry <sup>(17)</sup>. While neutral detergent fiber (NDF, %) was calculated according to the methodology proposed by Van Soest et al. <sup>(18)</sup>. The physical characteristics analyzed were grain density (DSD, g/cm<sup>3</sup>) according to Kniep and Mason <sup>(19)</sup>) and vitreousness (VIT, %), by the method of manual grain dissection <sup>(20)</sup>, in which 100 grains of each cultivar were randomly selected and divided into 10 groups, visually homogeneous in grain size and shape. Vitreousness was determined on one from each randomly selected group. After immersion in distilled water for 3 minutes, the grains were dried with paper towel and the pericarp and germ, removed with scalpel leaving only the total endosperm, which was

weighed. Then the farinaceous endosperm was removed and the weight of the remaining vitreous endosperm was expressed as a percentage of the total endosperm.

<b>Tabela 1.</b> Visual characteristics of traditional varieties of maize
from planting in non-flooded and floodplain areas in the Juruá
Valley region, Acre.

Cultivar	Place of cultivation	Grain color
V1	non-flooded	Yellowish
V2	non-flooded	Yellowish/Orange
V3	non-flooded	Reddish
V4	non-flooded	Yellowish/Orange
V5	non-flooded	Yellowish/Orange
V6	non-flooded	Reddish
V7	Floodplain	Yellowish/Orange
V8	Floodplain	Yellowish/Orange
V9	Floodplain	Orange
V10	Floodplain	Orange
V11	Floodplain	Orange
V12	Floodplain	Yellowish

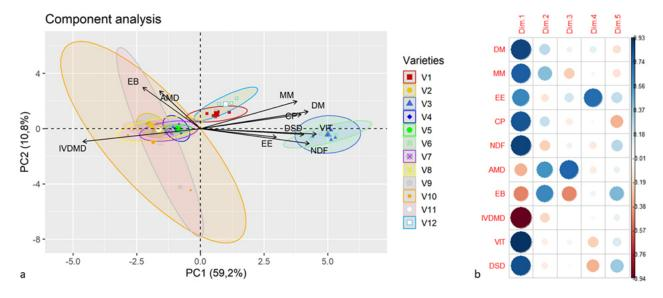
For all characteristics evaluated, the analyzes were performed involving five replications, and each repetition was considered 5 grams of grain from the ears collections of each variety. Therefore, data were analyzed using descriptive statistics, associated with multivariate principal component analysis (PCA) to detect grouping among maize varieties. The data were analyzed using the software R version 4.1.1 <sup>(21)</sup>, methodology described in the work of Schmitz et al. <sup>(22)</sup>.

# 3. Results and discussion

Through principal component analysis (PCA) it was observed that there are strong relationships between the variables studied, because the first two axes were responsible for 70% of the total variation of the data (Figure 1a), in which the variability explained by these axes is therefore, highly significant, since most of the variation and patterns of the data are limited to PCA1 and PCA2, which can be summarized in biplot scatter charts <sup>(23)</sup>.

Figure 1a shows the distribution of the varieties in 3 distinct groups that are to the right and left of the PCA1. In group 1 (lower right side of the graph) was composed of V3 and V6, which are characterized by presenting grains of reddish colors, while group 2, by varieties V2, V4, V5, V7, V8, V9, V10 and V11, with grains predominantly yellow-orange colors. Group 3 (upper right side of figure 1) is formed by V1 and V12 of yellowish grains, and is characterized by a transition between group 1 and 2, as it shares both high values of DM, MM, EB, DSD, AMD as well as low values for NDF, VIT, IVDMD and EE. With the exception of group 1, whose varieties are grown on dry land, groups 2 and 3 were represented by mixture of varieties collected on nonflooded and floodplain areas. Regarding the place of cultivation, the mixture of varieties occurs because

#### Araújo D R et al.



**Figure 1:** (a) Graphical dispersion (biplot) of 12 traditional varieties and physical and chemical characteristics of maize; (b) Correlations between the chemical and physical variables of grains with the five first principal components (PCA).

Varieties	Variables									
	DM %	MM %	EE %	<b>CP</b> %	NDF %	AMD %	IVDMS %	VIT %	EB kcal/kg	<b>DSD</b> g/cm <sup>3</sup>
	Non-flooded area									
V1	90,4	1,02	2,95	8,86	8,74	74,53	81,72	75,57	3.862,6	1,29
V2	89	0,96	2,90	8,48	8,77	75,08	83,30	73,7	3.866,4	1,28
V3	91	1,05	2,97	9,13	9,38	72,53	79,34	79,28	3.654,8	1,33
V4	88,7	0,94	2,89	8,77	8,77	74,54	82,46	75,3	3.839	1,29
V5	88,8	0,93	2,87	8,82	8,82	74,43	82,56	75,67	3.841	1,28
V6	91,2	1,05	2,95	9,12	9,53	72,52	79,65	79,46	3.662,2	1,32
Average	89,84	0,99	2,92	8,88	9,0	73,94	81,50	76,50	3787,67	1,30
CV%	1,25	5,62	1,67	2,82	3,66	1,48	1,90	2,85	2,60	1,54
Floodplain area										
<b>V7</b>	88,61	0,97	2,91	8,33	8,83	75,07	83,32	75,65	3.869,4	1,29
V8	88,69	0,95	2,88	8,40	8,79	75,72	83,83	75,62	3.872,6	1,29
V9	88,72	0,93	2,87	8,4	8,77	71,97	83,82	75,49	3.849,2	1,29
V10	88,68	0,91	2,86	8,46	8,73	75,15	83,94	75,0	3.680,2	1,29
V11	88,95	0,93	2,90	8,56	8,72	75,32	84,04	74,96	3.860,6	1,29
V12	90,48	1,07	2,86	8,95	8,70	75,04	81,27	76,36	3.874,2	1,30
Média	89,02	0,96	2,88	8,52	8,76	74,71	83,37	75,51	3.834,37	1,29
CV%	0,90	6,18	1,44	2,54	0,67	4,70	1,27	0,85	4,70	0,39

Table 2. Average values of the chemical and physical composition of the grains based on dry matter.

Dry Matter=DM, Mineral Matter=MM, Ether Extract=EE, Crude Protein=CP, Neutral Detergent Fiber =NDF, Starch=AMD, Crude Energy=EB, In vitro dry matter digestibility=IVDMS, Vitreosidae=VIT, Density=DSD

farmers use the same seeds both for planting in dry land as well as in floodplain area, because the planting window in these environments in the regional Juruá occurs in different months. In addition, producers sell maize seeds in local markets, in which floodplain área maize seeds can be purchased and planted on dry land or the reverse may occur.

#### Araújo D R et al.

One of the characteristics that influenced the division was the grain texture, since the VIT values of 79.28% (V3) and 79.46% (V6) observed in Table 2, classifies the grains of this group in hard texture (Flint) presence of vitreous endosperm in relation to total endosperm. Hardness is a physical characteristic that influences the quality and processing of maize grains <sup>(24)</sup>, and has a strong relationship with grain density and susceptibility to attack by pests and diseases <sup>(25)</sup>. Therefore, in Brazil, due to the origin of the germplasms

used and the objectives of breeding programs, the cultivation of maize with hard texture endosperm predominates <sup>(26)</sup>. This affinity for hard grains implies directly in less action of digestive enzymes, and consequently can reduce the degradability of starch causing a lower digestibility <sup>(27)</sup>. However, hard grains have higher protein content compared to grains with pharyngeal consistency, that is, those with lower VIT and DSD <sup>(28)</sup>.

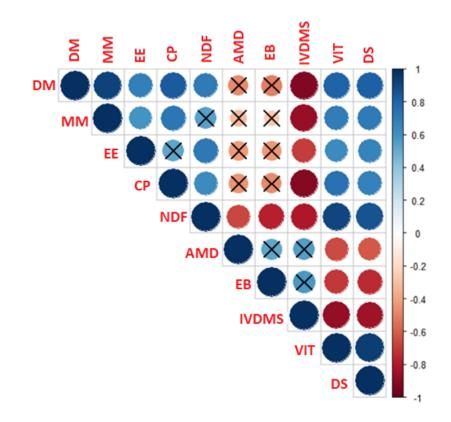


Figure 2. Pearson correlation between the chemical and physical variables of the grains.

Observing the results of Table 2, it is noticed that in group 2 and 3 the varieties presented lower values of VIT and DSD in relation to those of group 1, which had higher digestibility, higher proportions of starch and available energy, but lower contents of CP. Thus, the higher digestibility in the varieties of these groups can be derived from the reduced presence of a protein matrix that surrounds the starch granules, resulting in vague spaces between these structures within the cells in the endosperm, thus facilitating the enzymatic attack <sup>(29)</sup>.

Considering the CP content, the values in this study ranged from 8.4 to 9.13%, denoting that the VIT correlated positively with the CP content (Figure 2), because the varieties with higher VIT also presented higher CP, the same trend observed by Rossi et al. <sup>(30)</sup>. The differences observed in the CP content may be related to differences in the nitrogen uptake efficiency available in the soil for the plant <sup>(31)</sup>, since the tropical grasses have high response potential to nitrogen fertilization <sup>(32)</sup>.

Regarding the average starch contents, the values ranged from 72.53 to 72.52% in group 1, 71.97% to 75.72% in group 2 and 74.53% to 75.04% in group 3, indicating an increase in starch content as the VIT decreases. This relationship is in agreement with the study of Pineda-Hidalgo et al. <sup>(33)</sup>, in which it was highlighted that the starch content has a negative correlation with grain hardness. Starch is the main composition of cereal seeds <sup>(34)</sup>, and in maize culture, for greater accessibility of

An important feature in the evaluation of silage quality is the percentage of NDF, which represents the fraction of structural carbohydrates contained in food and its composition is related to dry matter intake (DM) (36). In this context, the NDF content varied from 9.38 to 9.53% in group 1, from 8.72 to 8.74% in group 2 and 8.74 to 8.70% in group 3 lower than those found by Zilic et al. <sup>(37)</sup>, variation from 11.02 to 14.72% of NDF. This inferiority of NDF will provide a higher grain digestibility, due to the present fibrous content is much lower. In addition, the concentration of NDF in the diet is negatively correlated with the energy concentration, that is, the lower NDF, the higher the energy content of the food <sup>(38)</sup>. This correlation was observed in this study (Figure 2), in which the varieties of group 2 that presented lower NDF content obtained respectively higher EB values.

As for the dry mass of grains (DM), there was a trend of higher values in varieties 3 and 6 (91%) (Table 2). Overall, the mean DM ranged from 88.61 to 91.2% (V7 and V6, respectively), whose variation may be related to the physical characteristics of the grains, since grains with pharyngeal endosperm have a less compacted cell structure. With this, there are air gaps between starch granules which allows moisture to remain longer in the endosperm <sup>(29)</sup>. The moisture level in maize grains is considered an important parameter, because in conditions of high temperatures, long-term storage and high moisture contents potentiate contamination by fungi, which produce mycotoxins <sup>(39)</sup>.

In the mean values of EE and MM, there was variation between varieties, in which the average values ranged from 2.86 to 2.97% for EE and 0.91% to 1.07% for MM. Vásquez-Carrillo et al. <sup>(40)</sup> in a study with 11 local varieties of Mexican maize, concluded that the average oil contents were 4.9% for local maize, 3.7% for white hybrids and 3.2% for yellow hybrids, values higher than those verified in this study. Although the total fat levels of the grains studied are relatively low, the presence of linolenic fatty acids makes maize oil extremely important in the diet for influencing the prevention of cardiovascular diseases and the fight against cholesterol <sup>(41)</sup>. However, these contents can be affected by environmental and genetic factors <sup>(42)</sup> and the form of processing, and lipid elimination may occur by oxidation <sup>(43)</sup>.

Regarding the content of MM material in the grains, it is observed that they are close to those obtained by Pekel et al. <sup>(44)</sup> that evaluated the chemical composition of maize grains, the contents ranged from 0.8 to 1.3 %. In general, millet grains are rich in minerals magnesium, potassium and phosphorus and are mostly accumulated in the germ <sup>(9)</sup>. The MM content is considered as a legal

quality measure and used as a criterion in food identification <sup>(45)</sup>. However, the percentages of MM from plant products provide little information about their composition, not being an indicator to distinguish the varieties <sup>(46)</sup>. In maize, the stress conditions represented by water deficit and nutritional deficiency affect the absorption of nutrients and influence the productivity and qualities of the grains, differences in MM levels observed in the present study may be associated with these factors.

## 4. Conclusion

The traditional varieties cultivated on nonflooded and floodplain areas, present variations in relation to the physical and chemical analyses. The varieties with yellow and orange-yellow grains were associated with greater presence of energy, starch and digestibility. However, the reddish ones are sharing higher protein value, vitreousness and density. Therefore, it is observed that in the Juruá region, the traditional maize varieties presented diversity in their composition and that future studies considering soil, plant and climate factors are necessary for a better understanding and use of these materials.

### **Conflict of interest**

The authors declare that there is no conflict of interest.

#### Author contributions

Conceptualization: D.R. Araujo; Data curation: L.O. Nascimento, J.G.V. Moreira; Formal analysis: J.G.V. Moreira, C.S. Souza, J.B. Ferreira; Funding acquisition:: D.R. Araujo, F.A. Gomes; Investigation: D.R. Araujo; Methodology: F.A. Gomes, E.P.L. Matta; Project management: D.R. Araujo, F.A. Gomes, E.P.L. Matta; Resources: F.A. Gomes; Supervision: E.A. Araujo, J.B. Ferreira; Writing (original draft): D.R. Araujo, C.S. Souza, J.G.V. Moreira.

#### Acknowledgments

To the Coordenação de Aperfeiçoamento de Pessoal de Nível Superior -CAPES (Coordination for the Improvement of Higher Education Personnel), for granting a scholarship to the first author and to the Fundação de Amparo à pesquisa do estado do Acre - FAPAC (Foundation for the Support of Research of the state of Acre), for the financial assistance through the edict 003/2019 FAPAC/CNPQ.

## References

1. Pavão AR, Ferreira Filho JBS. Impactos econômicos da introdução do milho Bt11 no Brasil: uma abordagem de equilíbrio geral inter-regional. Revista de Economia e Sociologia Rural. 2011; 9(1): 81-108. Available from: <u>http://dx.doi.org/10.1590/</u>

#### Araújo D R et al.

## <u>S0103-20032011000100004</u>

2. Caldarelli CE, Bacchi MRP. Fatores de influência no preço do milho no Brasil. Nova Economia. 2012; 22(1): 141-164. Available from: <u>http://dx.doi.org/10.1590/S0103-</u> 63512012000100005

<u>3.</u> Lima BC, Dudek, G, Chaves, MHM, Martins AG, Mission VC, Mission RF. Diversidade genética em acessos de milho crioulo. Brasilian Journal of Development. 2020; 6(10): 82712-82726. Available from: <u>http://dx.doi.org/10.34117/bjdv6n10-631</u>

4. Fontinele YR, Santos VB, Nascimento LO, Aragão AC, Nascimento MM, Ferreira AB, Lima AFB, Moreira JGV, Araújo DR. Variability, association and selection of promising characters for breeding creole maize. Journal of Experimental Agriculture International. 2021; 43(4): 31-43. Available from: <u>http://dx.doi.org/10.9734/jeai/2021/v43i430670</u>

5. Vargas CC, Morais RM, Redaelli LR. Infestação de milho crioulo, convencional e transgênico pela lagarta-do-cartucho e pela lagarta-da-espiga e parasitismo de ovos. Revista Brasileira de Milho e Sorgo. 2017; 16(3): 351-360. Available from: <u>http://dx.</u> doi.org/10.18512/1980-6477/rbms.v16n3p351-360

6. Vieira LC, Guerra MP, Barbosa Neto JF. Análise preliminar de germoplasma de variedades crioulas de milho do sul do Brasil. Revista Brasileira de Milho e Sorgo. 2016; 15(3): 557-571. Available from: <u>http://dx.doi.org/10.18512/rbms.v15i3.510</u>

7. Perales G, GolicheR D. Mapping the diversity of maize races in Mexico. Plos One. 2014; 9(12): 1-20. Available from: <u>http://dx.doi.org/10.1371/journal.pone.0114657</u>

8. Môro GV, Fritsche-Neto R. (2017). Importância e usos do milho no Brasil. In: Borém A, Galvão JCC, Pimentel MA, editores. Milho do plantio à colheita. Viçosa, MG: UFV; 2017. p. 09-24.

9. Nuss ET, Tanumihardjo SA. Maize: a paramount staple crop in the context of global nutrition. Comprehensive Reviews in Food Science and Food Safety. 2010; 9(4): 417-436. Available from: <u>http://dx.doi.org/10.1111/j.1541-4337.2010.00117.x</u>

10. Xu A, Lin L, Guo K, Liu T, Yin Z, Wei C. Physicochemical properties of starches from vitreous and floury endosperms from the same maize kernels. Food Chemistry. 2019; 291: 149-156. Available from: <u>http://dx.doi.org/10.1016/j.food-chem.2019.04.024</u>

11. Souza JML, Álvares VS, Nóbrega MS, Nobre I. Farinha de mandioca de Cruzeiro do Sul: características da identidade regional para a indicação geográfica. In: Souza JML, Álvares VS, Nóbrega MS, editores. Indicação geográfica da farinha de mandioca de Cruzeiro do Sul, Acre. Brasília, DF: Embrapa; 2017. p. 37-51.

12. Araújo EA, Ker JC, Amaral EF, Lani JL. Potencialidades, restrições e alternativas sustentáveis de uso da terra no Acre. 1 ed. Curitiba, PR: Editora CRV; 2011. 106p.

13. Amaral EF, Martorano LG, Bergo CL, Moraes JRSC, Lunz AMP, Souza LP, Araújo EA, Bardales NG, Lima MN. Condições agroclimáticas para subsidiar cultivos do café canéfora no Acre. In: Bergo CL, Bardales NG. Editores. Zoneamento edafoclimático para o cultivo do café canéfora (*coffea canephora*) no Acre. Brasília, DF: Embrapa; 2018. p. 49-88.

14. Mattar EPL, Silva AMC; OLIVEIRA, K.A.; FRADE JUNI-OR, E.F.; CRUZ, L.R. Cultivares tradicionais de milho do vale do Juruá, Acre, Brasil. Available from: <u>http://www.ufac.br/site/</u><u>noticias/2019/campus-floresta-lanca-poster-sobre-cultivaresde-</u><u>milho</u>. Acesso em: 20/09/2019

15. Teixeira FF, Costa FM. Caracterização de Recursos Genéticos de Milho. Sete Lagoas, MG: Embrapa Milho e Sorgo; 2010. 10p. (Comunicado Técnico, nº 185).

16. Silva DJ, Queiroz AC. Análise de alimentos: métodos químicos e biológicos. 3 ed. Viçosa, MG: UFV; 2002. 235p.

17. Tilley JMA, Terry RA. A two-stage technique for the *in vitro* digestion of forage crops. Journal British of Grassland Society. 1963; 18(2): 104-111. Available from: <u>http://dx.doi.org/10.1111/j.1365-2494.1963.tb00335.x</u>

18. Van Soest, PJ, Robertson JB, Lewis B. (1991). A Methods for dietary fiber, neutral detergent fiber, and nonstarch polysaccharides in relation to animal nutrition. Journal of Dairy Science. 1991; 74(10): 3583–3597. Available from: <u>http://dx.doi.</u> org/10.3168/jds.S0022-0302(91)78551-2

19. Kniep KR. Mason SC. Kernel breakage and density of normal and opaque-2 maize grain as influenced by irrigation and nitrogen. Crop Science.1989; 29(1): 159-163. Available from: <u>h t t p : // d x . d o i . o r g / 1 0 . 2 1 3 5 / c r o p s -</u> ci1989.0011183X002900010035x

20. Dombrink-Kurtzman MA, Bietz JA. Zein composition in hard and soft endosperm of maize. Cereal Chemistry. 1993;70(1): 105-108.

21. R Development Core Team. *R: A Language and Environment for Statistical Computing.* R Foundation for Statistical Computing. versão 4.1.1. Vienna, Austria; 2018.

22. Schmitz D, Villa PM, Schaefer CEGR, Francelino MR. Avaliação de gradiente pedoambiental usando análise de componentes principais (PCA) na antártica marítima. In: Diniz ES, Villa PM. organizadores. Aplicação da linguagem R em análises de vegetação. Ponta Grossa, PR: Atena; 2020. p. 43-55.

23. Lever J, Krzywinski M, Altman N. Principal componente analysis. Nat Methods. 2017; 14(7): 641–642. doi: <u>https://doi.org/10.1038/nmeth.4346</u>

24. Piovesan V, Oliveira V, Gewehr CE. Milhos com diferentes texturas de endosperma e adição de alfa-amilase na dieta de leitões. Ciência Rural. 2011; 41(11): 2014-2019. Available from: http://dx.doi.org/10.1590/S0103-84782011005000134.

<u>25.</u> Suleiman R, Willians D, Nissen A, Bern CJ, Rosentrater, KA. (2015). flint corn naturally resistant to sitophilus Zeamais infestation?.Journal of Stored Products Researc. 2015; 60:19. Available from: <u>http://dx.doi.org/10.1016/j.jspr.2014.10.007</u>

26. Pinho RGV, Santos AO, Pinho IVV. Botânica. In: Borém, A, Galvão JCC, Pimentel MA. editores. Milho do plantio à colheita. 2. ed. Viçosa: UFV; 2017. p. 25-49.

27. Costa FMJ, Dias Júnior GS, Zacaroni OF, Santos JF, Pereira RAN, Pereira MN. Silagem de grãos úmidos de milho de textura dura ou macia em dietas com polpa cítrica para vacas em lactação. Arquivo Brasileiro de Medicina Veterinária e Zootecnia, 2014; 66(1): 203-210. Available from: <u>http://dx.doi.org/10.1590/S0102-09352014000100028</u>

28. Nguna E, Murayama D, Munthali C, Onishi K, Mori M, Tani M, Palta JP, Koaze H, Aiuchi D. Effect of kernel type on hardness and interrelationship with endosperm chemical components of Malawian local maize (Zea mays L.) varieties during storage. African Journal of Agricultural Research. 2020; 16(10): 1449-1457. Available from: <u>http://dx.doi.org/10.5897/A-JAR2020.15019</u>

29. Rossi ES, Faria MV, Mendes MC, Possatto Junior O, Faria CMDR Silva, CA, Vaskoski VL, Andrade JM, Gava E. Microscopia do amido e digestibilidade de grãos em híbridos de milho silageiros com diferentes vitreosidades. Revista Brasileira de Milho e Sorgo. 2016; 15(3): 607-618. Available from: <u>http://dx. doi.org/10.18512/rbms.v15i3.662</u>

30. Rossi ES, Faria MV, Mendes MC, Neumann M, Gabriel A,

Conte MVD. Bromatological characteristics and ruminal digestibility of grain corn hybrids with different vitreousness in silage maturity. Acta Scientiarum. Agronomy. 2016; 38(3): 337-344. Available from: <u>http://dx.doi.org/10.4025/actasciagron.</u> <u>v38i3.28703</u>

31. Assis FB, Basso FC, Lara EC, Raposo E, Bertipaglia LMA, Fernandes, LO, Rabelo CHS, Reis RA. Caracterização agronômica e bromatológica de híbridos de milho para ensilagem. Semina: Ciências Agrárias. 2014; 35(6): 2869-2882. Available from: <u>http://dx.doi.org/10.5433/1679-0359.2014v35n6p2869</u>

32. Viana MCM, Freire FM, Ferreira JJ, Macêdo AR, Canrarutti RB, Mascarenhas MHT. Adubação nitrogenada na produção e composição química do capim braquiária sob pastejo rotacionado. Revista Brasileira de Zootecnia. 2011; 40(7): 1497-1503. Available from: <u>http://dx.doi.org/10.1590/S1516-35982011000700014</u>

33. Pineda-Hidalgo KV, Vega-Alvarez E, Calderon-Zamora L, Salazar-Salas NY, Gutierrez-Dorado R, Reyes-Moreno C, Bello-Perez LA, Lopez-Valenzuela, J.A. (2015). Physicochemical, structural, and proteomic analysis of starch granules from maize landraces of Northwest Mexico. Cereal Chemistry. 2015; 92(3): 320-326. Available from: <u>http://dx.doi.org/10.1094/C-CHEM-05-14-0099-R</u>

34. Yang J, Fu M, Ji C, Huang Y, Wu Y. Maize Oxalyl-CoA Decarboxylase1 Degrades Oxalate and Affects the Seed Metabolome and Nutritional Quality. The Plant Cell. 2018; 30(10): 2447-2462. Available from: <u>http://dx.doi.org/10.1105/tpc.18.00266</u>

35. Hoffman PC, Esser NM, Shver RD, Coblentz WK, Scott MP, Bodnar AL, Schmidt RJ, Charley, R.C. Influence of ensiling time and inoculation on alteration of the starch-protein matrix in high-moisture corn. Journal of Dairy Science. 2011; 94(5): 2465–2474. Available from: <u>http://dx.doi.org/10.3168/jds.2010-3562</u>

36. Geron LJV, Cabral LS, Trautmann-Machado RJ, Zeoula LM, Oliveira EB, Garcia J, Gonçalves MR, Aguiar RPS. Avaliação do teor de fibra em detergentes neutros e ácido por meio de diferentes procedimentos aplicados às plantas forrageiras. Semina: Ciências Agrárias.2014; 35(3): 1533-1542. Available from: http://dx.doi.org/10.5433/1679-0359.2014v35n3p1533

37. Zilic S, Milasinovic M, Terzic D, Barac M, Ignjatovic-Micic. Grain characteristics and composition of maize specialty hybrids. Spanish Journal of Agricultural Research. 2011; 9(1): 230-241. Available from: <u>http://dx.doi.org/10.5424/SJAR/</u> 20110901-053-10

38. Medeiros SR, Marino CT. Carboidratos na nutrição de gado de corte. In: Medeiros SR, Gomes RC, Bungenstab DJ. editores.

Nutrição de bovinos de corte: fundamentos e aplicações. Brasília, DF: Embrapa; 2015. p. 45-62.

39. Henz JR, Nunes RV, Pozza PC, Furlan AC, Schere, C, Eyng C, Silva WTM. Valor energético de diferentes cultivares de milho para aves. Revista Semina: Ciências Agrárias. 2013; 34(5): 2403-2412. Available from: <u>http://dx.doi.org/10.5433/1679-0359.2013v34n5p2403</u>

40. Vázquez-Carrilo G, García-Lara S, Salinas-Moreno Y, Bergvinson DJ, Placios-Rojas N. Grain na tortilla quality in landraces na improved maize grown in the highlands of Mexico. Plant Foods For Human Nutrition. 2011; 66(1): 203-208. Available from: <u>http://dx.doi.org/10.1007/s11130-011-0231-7</u>

41. Tighe P, Duthie G, Vaughan N, Brittenden J, Simpson WG, Duthie S, Mutch W, Wahle K, Horgan G, Thies F. Effect of increased consumption of whole-grain foods on blood pressure and other cardiovascular riak marker in healthy middle-aged person: a randomized controlled trial. The American Journal Of Clinical Nutrition. 2010; 92(4): 733-740. Available from: <a href="http://dx.doi.org/10.3945/ajcn.2010.29417">http://dx.doi.org/10.3945/ajcn.2010.29417</a>

42. Sánchez-Toledano BI, Kallas Z, Gil JM. Importancia de los objetivos sociales, ambientales y económicos de los agricultores en la adopción de maíz mejorado em Chiapas, México. Revista de la Facultad de Ciencias Agrarias. 2017; 49(2): 269-287.

43. Dongmo H, Tambo ST, Teboukeu GB, Mboukap AN, Fotso BS, Djuidje MCT, Klang JM. (2020). Effect of process and variety on physic-chemical and rheological properties of two corn flour varieties (Atp an Kassai). Journal of Agriculture and Food Research. 2020; 2:10075. Available from: <u>http://dx.doi.org/10.1016/j.jafr.2020.100075</u>

44. Perkel AY, Çalik A, Alatas MS, Kuter E, Cengiz O, Omurtag GZ, Inan G. Evaluation of correlations between nutrientes, fatty acids, heavy, and deoxynivalenol in corn (*Zea mays* L.). Journal of Applied Poultry Research. 2019; 28(1): 94-107. Available from: <u>http://dx.doi.org/10.3382/japr/pfy023</u>

45. Mesquita FR, Lima MO, Araújo JM, Ribeiro OAS, Craveiro RL. Composição centesimal de frutos típicos da região do Vale do Juruá-Amazônia Ocidental. Enciclopédia Biosfera. 2014; 10(19): 2849-2857.

46. Lim S, Yi G. Investigating seed mineral composition in Korean landrace maize (*Zea mays* L.) and its kernel textura specificity. Journal Of Integrative Agriculture. 2019; 18(9): 1996-2005. Available from: <u>http://dx.doi.org/10.1016/S2095-3119(18)62055-6</u>